

WELCOME TO OUR GARDEN CLUB COOKBOOK PROJECT!

Our organization is preparing a taste-tempting cookbook featuring favorite recipes from members of our club. Our cookbook will be beautifully illustrated and bound and is sure to be treasured for years. Each cookbook will contain helpful cooking hints, recipe category dividers, a table of contents, and special pages of interest to our garden club. The cookbook will be professionally printed and bound.

We would like you to submit no more than 3 or 4 of your favorite recipes, so you can be represented in our memorable collection. Your name will be printed with each of your recipes.

NOTE: If your recipe is already in an electronic format, either as an existing word or PDF document, or has a link to the recipe on a particular website, you do not need to fill out this form. Just attach the existing file and/or copy and paste the recipe's website link in an email addressed to our Cookbook Project Coordinator, Mary Dreger at the following email: MSDreger1016@gmail.com. Otherwise, please fill out the included EGC Cookbook Recipe Collection Sheet and email the completed document to the address listed above. Step-by-step directions on filling out the form and saving it to your computer are included at the end of this document.

Photos of your finished dish are not required, but strongly encouraged to help to make the cookbook more professional and enticing. Please attach the largest size or original file size whenever possible for the best visual outcome. Printing requires high-quality photos.

FORM INSTRUCTIONS

- One recipe per collection sheet form only! Each recipe you submit must have its <u>own</u> form.
- If your recipe has a photo of the finished dish, please submit that as well. Higher quality photos are very important when printing documents.
- If hand-writing form, please print clearly in ink, not pencil.
- List all ingredients in order of use in the ingredients list and directions.
- Include container sizes, e.g., 16-oz, 24-oz. can.
- Directions can be written in steps or paragraph form.
- Use names of ingredients in the directions, e.g., "Combine flour and sugar." DO NOT use statements like, "combine first three ingredients."
- Include temperatures and cooking, chilling, baking, and/or freezing times.
- Be consistent with the spelling of your name for each recipe you contribute.
- Your recipes should fit into the following categories:

Appetizers & Beverages	Vegetables & Side Dishes	Cookies
Breads & Rolls	Main Dishes	This & That
Soups & Salads	Desserts	

All recipe information needs to be emailed to Mary Dreger at MSDreger1016@gmail.com



Recipe Collection Sheet

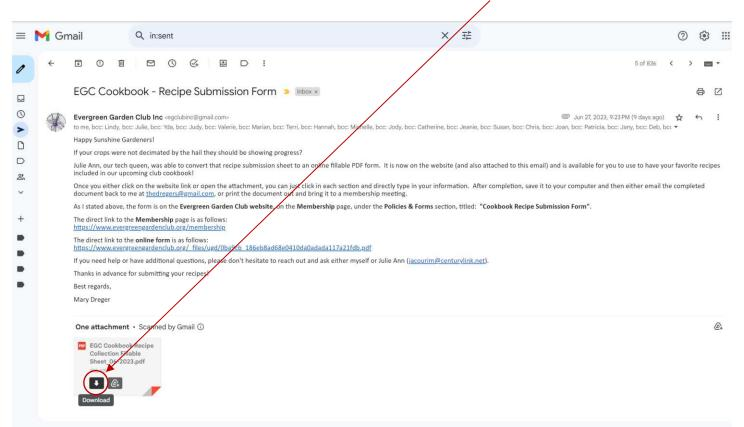
Date:	Category:
Submitted by:	Recipe Title:
INGREDIENTS: Use abbreviations (pt. qt. pkg. env. c. ts	p. T. oz. lb. gal. doz. sm. med. lg.)
DIRECTIONS: (see instructions sheet for details)	



Downloading and Saving the Form to your Computer

From the Garden Club email message:

1. Download the attachment from the email message by clicking on the down arrow button.

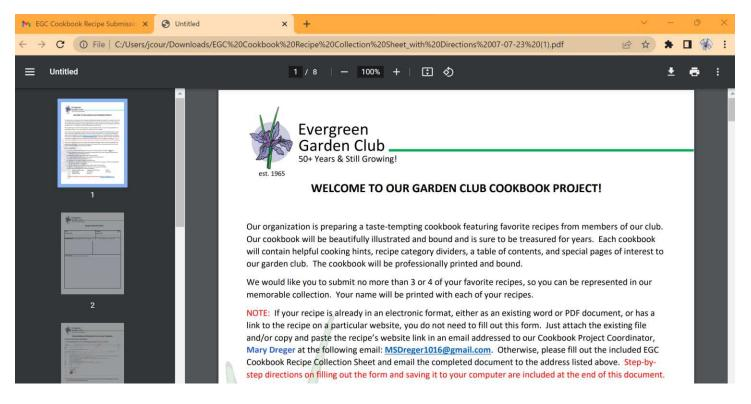


2. The file will download and show a status at the bottom of your screen. When it's finished loading, click on the file name to open it on your computer screen.

•	The direct link to the online form is as follows: <u>https://www.evergreengardenclub.org/_files/ugd/0ba9cb_186eb8ad68e0410da0adada117a21fdb.pdf</u> If you need help or have additional questions, please don't hesitate to reach out and ask either myself or Julie Ann (<u>jacourim@centurylink.net</u>). Thanks in advance for submitting your recipes! Best regards, Mary Dreger		
	One attachment · Scanned by Gmail ()	@	>
👜 EG	SC Cookbook Repdf	Show all	>



3. The file will look like this when it opens and is ready for you to add your recipe information. Please read the instructions before completing the form.



4. Click in each of the highlighted boxes to type your specific recipe information.

 ► EGC Cookbook Recipe Submissic × ← → C () File C:/Users/jc 	Initial × + ~ □ Cour/Downloads/Edd%20Cokbook%20Recipe%20Collection%20Sheet_with%20Directions%2007-06-23%20(1)%20(1),pdf Image: Courter of the second s
Untitled Image: Control of the contr	2 / 8 100% + I I I I I I I I I I I I I I I I I I
Image: Section of the section of t	Date: Category: Appelizers & Beverages Submitted by: Appelizers & Beverages Breads & Rolls Soups & Salads Vegetables & Side Dishes Main Dishes INGREDIENTS: Use abbreviations (pt. qt. pkg. env. c. tsp. T. oz. lb. Cookies & Candy This & That



5. Once all your information is added, click on the down arrow icon at the top of your screen. In order to save the information you just filled out on the form, choose the "With your changes" option. The document can always be edited further after you've saved it to your computer.

附 EGC Cookbook Recipe Submissio 🗙	S Untitled × +		Y - □ ×
\leftrightarrow \rightarrow C () File C:/Users/jc	our/Downloads/EGC%20Cookbook%20Recipe%20Collect	ion%20Sheet_with%20Directions%2007-06-23%20(1)%20(1).pd	ff 🕜 🖈 🗖 🛞 :
	2 / 8 -	100% + 🗄 👌	主 🖶 :
	Evergree Garden C 50+ Years & Still	Club	With your changes Without your changes
	Date: 07/08/2023	Category: Appetizers & Be	everages
	Submitted by: Julie Ann Courim	Recipe Title: Heirloom Tomato Tart with	Herbed Crust
		ations (pt. qt. pkg. env. c. tsp. T. oz. lb. gal. doz. sm.	med. lg.)
2	Pastry 1 ½ cups flour 2 Tbsp. grated parmesan chee 1 Tbsp. fresh rosemary leaves	Filling ½ Ib. fresh goat cheese 3 Tbsp. chopped fresh basil, plus Freshly ground pepper	garnish

6. Save the document as you normally would for any other document on your personal computer. Our preference is for you to rename the document to include your recipe title and preferably your last name as well.

Save As				×	
\leftarrow \rightarrow \checkmark \uparrow \blacksquare > This PC > Data (D:) > Even	rgreen Garden Club → Cookbook	~ C	Search Cookbook	Q	
Organize • New folder				≣· (?)	
✓ ¹ Evergreen Garden Club	Name	Date modified	Туре	Size	
> 📁 2022 Garden Tour	Heirloom Tomato Tart with Herbed Crust_Couri	7/6/2023 11:52 AM	Microsoft Edge PDF	195	KE
> ڬ 2022 Garden Tour Marketing					
Business Documents Cherie Photos Cookbook					
File name: Heirloom Tomato Tart with Herbed C	Trust_Courim.pdf			~	- 6
Save as type: *.pdf				~	
∧ Hide Folders		nsint at nkø envic	Save	Cancel	m



From the Garden Club Website:

The Cookbook Recipe Submission Form is located on the Membership page of the website.

1. Go directly to <u>evergreengardenclub.org</u> and click on the <u>Membership</u> tab at the top of the site, or click on the direct link: <u>https://www.evergreengardenclub.org/membership</u>

The Form is located under the Policies & Forms section at the bottom of the page.

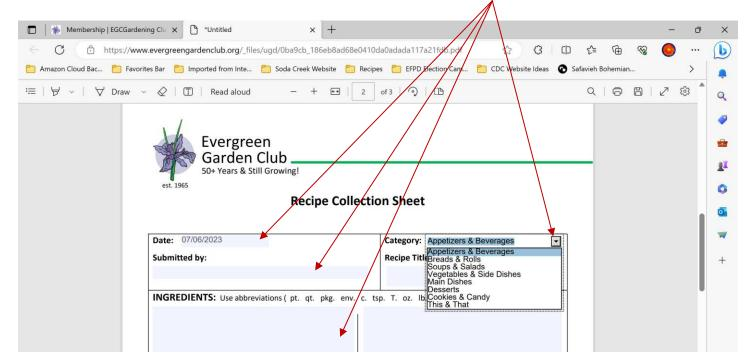
Policies & Forms Policies A Form Policies
 Bylaws Membership & Waiver/Release Payment Reimbursement Request (Due by 8/31) Charitable Giving Form (Due by 11/27) Cash Reserve Cookbook Recipe Submission Form
Home About Us Membership Public Gardens 2024 Garden Tour Donate Coopyright 2023 Evergreen Garden Club, Inc.

2. Click on the link titled: <u>Cookbook Recipe Submission Form</u>. The following will then come up on your screen:

🔲 🐝 Membership EGCC	Gardening Clu 🗙 🕒 Untitled	× +					-	Ō
← C 🗅 https:/	//www.evergreengardenclub.org/_files/ugd/0b	a9cb_78b69153	8f4354ef4bad1adc6b0aff8d4.pdf	☆ 3 0	౬ౖే	¢	ଚ୍ଚ 📀	
🎦 Amazon Cloud Bac 📋	Favorites Bar 📋 Imported from Inte 📋 Sod	I Creek Website	CRECIPES CFPD Election Cam	CDC Website Ideas	Safavieh Bo	hemian		>
≔ ∀ ~ ∀ Drav	w 🗸 🏈 🗊 Read aloud	- + ••	1 of 8 𝔍 〔Ď		Q	ØĽ	⊿	ŝ
	Evergreen between the state of	OUR GARD trated and bou ipe category di pe professionall than 3 or 4 of ill be printed wi electronic form site, you do not rebsite link in ar MSDreger1016 d email the cor	Ind and is sure to be treasured for ividers, a table of contents, and sp ly printed and bound. your favorite recipes, so you can ith each of your recipes. hat, either as an existing word or P t need to fill out this form. Just at n email addressed to our Cookboo (@gmail.com. Otherwise, please f mpleted document to the address	om members of our club. years. Each cookbook lecial pages of interest to be represented in our DF document, or has a tach the existing file ok Project Coordinator, fill out the included EGC listed above. Step-by-				



- est. 1965
- 3. Fill out your recipe information by clicking in each of the highlighted boxes.



4. Once complete, click on the Save icon at the top of your screen.

🔲 🗰 Membership EGCGardening Clu 🗙 🕒 *Untitled 🛛 🗙 🕂	-
C thttps://www.evergreengardenclub.org/_files/ugd/0ba9cb_186eb8ad68e0410	da0adada117a21fdb.pdf 🔂 🕼 🗘 🖓
Amazon Cloud Bac Favorites Bar Imported from Inte Soda Creek Website Recip	
$:= \forall \vee \forall \text{Draw} \vee \Diamond \square \text{Read aloud} - + \boxdot 2$	of3 𝔄 Œ 𝔍 Ē 🍋 ℤ ಔ
Evergreen Garden Club 50+ Years & Still Growing! Recipe Collection	on Sheet Category: Appetizers & Beverages
Submitted by:	Recipe Title:
Julie Ann Courim	Heirloom Tomato Tart with Herbed Crust
2 Tbsp. grated parmesan cheese 3 T 1 Tbsp. fresh rosemary leaves	



5. Save the document as you normally would or any other document on your personal computer. Our preference is for you to rename the document to include your recipe title and preferably your last name as well.

C Save As			×
\leftarrow \rightarrow \checkmark \uparrow \uparrow \checkmark \land Data (D:) > Evergreen Garden Club > Cookbook	~ C	Search Cookbook	م
Organize • New folder			· 🥐
Stajcar Name	^	Date modified	Т <mark>у</mark> р
Recipes	No items match you	r search.	-
✓ 📮 This PC > 🚔 Local Disk (C:)			Ş
> 🚔 Data (D:)			i
> 🦉 Network		_	
File name: Heirloom Tomato Tart with Herb Crust_Courim			~
Save as type: PDF File (*.pdf)			~
▲ Hide Folders		Save (Cancel